

Name:			

Corps:

It is recommended that all the following areas be completed before proceeding to a higher level:

METHOD BOOK - Exercises to be completed before evaluation.

TECHNIQUE - Includes scales, chords and strumming.


Scales - From memory, ascending and descending at tempo. **Chords** - From memory, clear sounding with no muting. **Strumming** - Four measures of pattern at marked tempo.

SOLO WORK - Two solos per level - one performed in public and a different solo performed for evaluation. Students may play in a rehearsal for the public performance.

THEORY - Completed at level, correlated with Theory M.A.P. form.

WORSHIP PREP - Songs performed from a lead sheet using chords and strumming patterns from appropriate level.

SIGHT-READING - At grade level, must be 90% correct



Ukulele Level PRIMER

	UKUIE.	le Level 1		
	METHOD BOOK	TECHNIQUE	WORSHIP PREP	SOLO WORK
A	Hal Leonard Ukulele Method Book 1, Pages 2-11, 23-24 (quarter, half and whole notes)	C and E string notes, chords: C, F, G7, strum (inside back cover): #1 (D-D-D),	Sunday School Songbook, "I am a CHRISTIAN" "The Wise Man"	1st Level PRIMER Solo correct notes and rhythms
В	Pages 12-19 (C Major scale)	A string notes, C Major scale (see below)	"The B-I-B-L-E" "Happy all the Time"	Focus on finger placement for clear sounding notes
C	Pages 20-26 (eighth notes)	Strum: #6 (D-DU-DU-DU), review C Major scale	"Deep and Wide" "I've Got that Joy, Joy, Joy"	Perform for Public
D	Pages 27-28 (G chord family)	Chords: G, D7, Em, review C Major scale, review C chord	"God is Good to Me" "We are Marching"	2nd Level PRIMER Solo correct notes and rhythms
E	Pages 29 - 30 (3/4 time)	Strum: #25 (D-DU-D), review C Major scale	"O How I Love Jesus" "Heavenly Sunshine"	Focus on finger placement for clear sounding notes
F	Page 31 (play "Amazing Grace")	"Amazing Grace," review C Major scale	"I've Got Peace like a River" "It's No Longer I that Liveth"	Perform for Evaluator
	EVALUATIONS BY INSTRUCTORS			
	At Levels PRIMER and ONE, instructors may complete student evaluations in group settings. *Solos within the rehearsal setting can be taken from repertoire being used within your ensemble.			
NEW SCALES = 72	C Major	0 1 3 0 2 3	2 0 3 1 0 2	•
NEW S	C 000	F G7	G D7	Em

Ukulele Level PRIMER Completion:

Evaluator Name

Date



THEORY	INSTRUCTOR INITIALS & DATE	SIGHT READING	
excellence in Theory, Book 1, Pages 2-5 (staff, treble and bass clef)		Title: Evaluation Score:	
Pages 6-9 (ear training,), measures and barlines, time signatures)		Date:	
Pages 10-13 (counting, \(\xi\), time signatures, ear training)		WORSHIP PREP Choose two choruses from the Level PRIMER WORSHIP PREP column for performance.	
Pages 14-16 (ledger lines, grand staff)		Chorus Title 1 Date Completed Chorus Title 2 Date Completed	
Pages 17-20 (2/4, 3/4, 4/4 counting, J. ties vs. slurs)		COMMENTS	
Page 21 (ear training) Level PRIMER Test			
	SONGS/SOI	.os	
Public Solo Title:		Date Completed://	
Evaluation Solo Title:_		Date Completed://	
	Recommended Level I	PRIMER Solos	
PERFORMANCE SOLOS <i>Hal Leonard Ukulele Method</i>		LUATION SOLOS Leonard Ukulele Method Book 1	
Oh! Susanna Littl		re Jacques (pp. 20) le Brown Jug azing Grace	

Ukulele Level ONE

	ORUICIC LEVEL OI 12				
	METHOD BOOK	TECHNIQUE	WORSHIP PREP	SOLO WORK	
A	Hal Leonard Ukulele Method Book 1, Pages 32-35 (sharps and flats)	Chords: F, Bb, C7	Sunday School Songbook, "Rejoice in the Lord Always" "He's Got the Whole World"	1st Level ONE Solo correct notes and rhythms	
В	Pages 36-38 (F Major scale)	F Major scale	"Who's the King of the Jungle" "This is the Day"	Focus on finger placement for clear sounding notes	
C	Pages 39-41 (Am chord)	Single roll stroke, playing tremolo, chord: Am, reveiw F Major scale	"His Banner Over Me" "When I Remember"	Perform for Public	
D	Pages 42-43 (whole, half, quarter, and eighth rests)	Review F Major scale	"Ho-Ho-Ho-Hosanna" "Hallelu, Hallelu"	2nd Level ONE Solo correct notes and rhythms	
E	Pages 44-45 (Em, B7 chords)	Chords: Em, B7, review F Major scale, review Am chord	"Seek Ye First" "If You're Happy and You Know It"	Focus on finger placement for clear sounding notes	
F	Pages 46-47 (Dm, A7 chords)	Chords: Dm, A7, review F Major scale	"Teach Me How to Love Thee" "Give Me Oil in My Lamp"	Perform for Evaluator	
		EVALUATIONS B	Y INSTRUCTORS		
	At Levels PRIMER and ONE, instructors may complete student evaluations in group settings. *Solos within the rehearsal setting can be taken from repertoire being used within your ensemble.				
.ES = 72	F Major	3 0 1 3 5 7	8 7 5 3 1 0 3	1	
NEW SCALES	F Bb 9 9 9	C7 Am	Em B7 [Om A7	
	Ukulele Level ONE	Completion: Evalu	ator Name	Date	




THEORY	INSTRUCTOR INITIALS & DATE	SIGHT READING			
excellence in Theory, Book 1, Pages 22-25 (\(\) \(\) \(\) \(\).)		Title:			
Pages 26-29 (ear training, sharps, flats)		Evaluation Score: Date:			
Pages 30-34 (naturals, accidentals, half and whole steps, ear training, enharmonics)		WORSHIP PREP Choose two choruses from the Level ONE WORSHIP PREP column for performance.			
Pages 35-37 (tetrachords, Major scales, ear training)		Chorus Title 1 Date Completed Chorus Title 2 Date Completed			
Pages 38-41 (scale degrees, sharp scales, flat scales)		COMMENTS			
Pages 4 and 14 (bass clef and ledger lines) Level ONE Test					
	SONGS/SO	Los			
Public Solo Title:		Date Completed://			
Evaluation Solo Title:_		Date Completed://			
	Recommended Level ONE Solos				
PERFORMANCE SOLOS Hal Leonard Ukulele Method		ALUATION SOLOS Leonard Ukulele Method Book 1			
Skip to My Lou Meri		odnight Ladies rrily We Roll Along rborough Fair			


STRUM LIBRARY

D or d = down strum

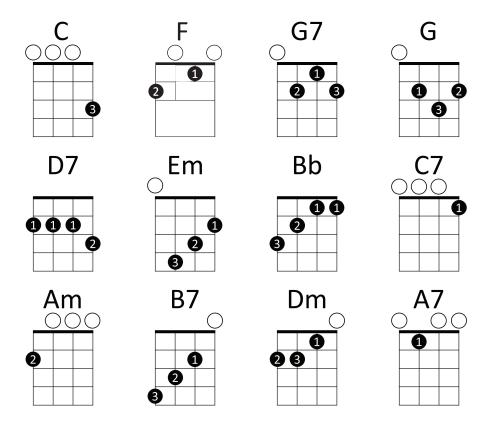
U = up strum

(md) = miss down strum





CHORDS



ADDITIONAL CHORDS used in THE SUNDAY SCHOOL SONGBOOK

